## 2025/2026 1<sup>st</sup> Grade Class Supplies

Students are to have <u>all</u> the supplies on the <u>first</u> day of school. Teachers will assist students in organizing their supplies.

ICCS Folder (1 test folder and 1 take home	QUANTITY: 3	
$f_{-1} = 1$	5	ICCS Bookstore
folder)		
PAS Writing Tablets:	10	Store of choice
1. Science		
2. Math		
3. Spelling		
4. Journal		
5. Reading		
6. Religion		
7. Social Studies		
8. Grammar/Phonics		
+ 2 extras		
Student backpack (NO WHEELS)	1	Store of choice
Stadent Suckpack (I'CO WILLED)	•	Store of choice
Composition notebooks:	2	Store of choice
• Spanish		
Music		
Dry erase markers (multi-colored)	1 pack	Store of choice
Zipper pencil pouch (NO boxes) containing	******	Store of choice
red pens, 2 crayon boxes (24 count), big		
erasers, 2 highlighters, 3 glue sticks and		
scissors		
Additional supplies:	1 pack (of each)	Store of choice
Additional supplies:	1 pack (of each)	
Tissues and baby wipes		
Pack of 10 pencils		
2 packs of erasers		
Extra glue sticks		

Workbooks must be covered in clear contact paper and labeled with student name. (NO liquid paper, NO spiral notebooks, and NO trapper keepers)

## SUMMER REQUIRED READING:

• Duck on a Bike by David Shannon


## 1<sup>st</sup> Grade Summer Reading


Duck on a Bike by David Shannon

Please choose **<u>one</u>** activity from the Choice Board. Worksheets can be found on the ICS website.

The completed work must be submitted to the teacher during the first week of school. All work should be completed on regular-sized paper—poster boards are not permitted.

<i>Duck on a Bike</i> Sequencing	<i>Duck on a Bike</i> Matching	<i>Duck on a Bike</i> Comprehension
Cut out the cards.	Match the character	Questions
Color the animals.	to what they were	Write a complete
Glue the animals in	thinking in the story.	sentence to answer
the order they	Color the animals.	each comprehension
appear in the story.		question.






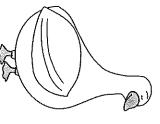
Name

## Duck on a Bike Matching

Draw a line from the character to what they were thinking in the story.



- o "That's the silliest thing I've ever seen!"
- o "He's going to hurt himself if he's not careful!"
- o "That's a mighty neat trick!"
- o "I wouldn't waste my time riding a bike!"
- o "You're still not as fast as me, Duck!"
- o "Watch where you're going, Duck!"
- o "I'd like to eat that bike!"
- o "Duck is such a show-off!"
- o "I wish I could ride a bike just like duck."



Duck on a Bike by David Shannon Comprehension Questions Use a complete sentence to answer each question.

Name

Duck's wild idea? At the beginning of the story Duck got a wild idea. What was

- 2. Who did Duck ride past first?
- 3. Why was sheep worried about Duck?
- 4 What does Horse think about Duck riding the bike?
- ۍ. What did Duck do to make the pigs think he was showing off?

Directions: Select the best answer for each question. Circle the letter.

A. slipped 6. When Duck first rode the bike he *wobbled* a lot. Which word is a synonym for *wobbled*?

B. shook

C. tripped

D. stopped

7. Cat does not want to ride a bike. Which do you think he would rather do?

A. chase the dog

B. swim in the pond

C. take a nap

D. play ball

8. Which of the following does Duck <u>NOT</u> do?

A. Ride while standing on one foot

B. Stand on his head

C. Ride with no hands

D. Ring the bell

9. Which word has the same vowel sound as <u>Duck</u>?

A. cute

B. tough  $\tilde{B}$ 

C. cow

D. down